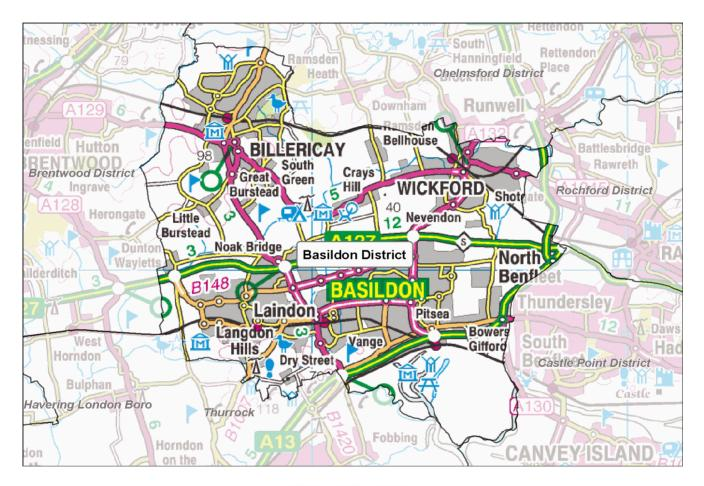
Football Participation Report:

Basildon

Season 10/11





INTRODUCTION

Football has the highest participation of any team sport in the country - there are over 129,000 affiliated football teams in England, (10/11). The National Game Strategy is The FA's plan for grassroots football between 2008 and 2012 and within this, there is an ambition to grow the game by a further 20,500 teams by 2012.

Over the past 8 years, The FA has invested in significant improvements to the affiliation process which has led to the development of the County Administration System (CAS). CAS allows us to chart participation within each local authority area and this report reflects the latest participation data in your particular area. These reports are freely available and it is hoped that they will be used by local authorities, developers, clubs, leagues and other interested parties to advise current and proposed activities and investments around the game at the local level.

The FA will welcome support and advice from local partners who are similarly interested in sustaining and developing the game. Since the production of the Season 09/10 Local Area Data Reports, significant effort has been put into improving data from the County Administration System (CAS). In some instances, this has resulted in changes to the 10/11 totals compared to how they appeared in the last version of the report.

Whilst the data provided is robust it is not claimed to be 100% accurate. There are a number of reasons why some errors will exist and it is critical that errors are reported back to The FA and/or CFAs so we can continually improve the quality of the information available. Please report any errors or omissions to either your local County FA or Data@TheFA.com.

Each year, the County Football Associations and The Football Association will work hard to improve methods for capturing data. As a result, in some circumstances, there may appear to be shifts in participation which are directly due to refined/improved data entry rather than actual growth or decline. Please ensure that in assessing trends, you take advice from your respective County FA.

Changes in this version:

- **1.** Population Figures updated to Mid 2009 estimates.
- 2. Active people data updated and taken from APS4.
- 3. Introduction of Youth All Formats Category which includes:
 - a) U11 to U18 football of Male, Female and Mixed genders (mixed is included into male category for the purposes of this report).
 - b) 3v3, 4v4, 5v5, 6v6, 7v7, 9v9 and 11v11 team categories.
- **4.** Further refinement of specific playing locations of teams (this will have resulted in some teams being reallocated into new Local Authority areas).
- **5.** Improved validation of small sided teams (including affiliated and currently non affiliated teams).

This year a User Guide has also been produced in order to provide additional support in analysing the data, and it is recommended that this document is found referred alongside this report. The guide be at: to can https://www.fadml.com/C13/Football Development/default.aspx and will be available from 1st March 2011.

FOOTBALL KEY FACTS - Basildon

Demographics

- Basildon has a population of **174,086** (Mid year estimate, Office for National Statistics, 2009) and is expected to grow to **192,300** by 2018 (Office for National Statistics, 2008).
- **6.7%** of the population in Basildon come from Ethnic Minority communities compared to a national figure of **8.78%** (Census, 2001).
- **5.3%** of the adult population (16+) participate in football for at least 30 minutes once per week, as compared to a national average of **4.96%** (Sport England Active People Survey, 2010).

Clubs and Teams

- Basildon has a total of **124** affiliated clubs with a total of **338** teams of which **334** play in Basildon. There are also **82** small sided teams in Basildon making a total of **416** teams.
- Of the **416** teams operating in Basildon, **118** (28.4%) are adult teams, **139** (33.4%) are youth teams (all formats), **77** (18.5%) are Mini-Soccer teams and **82** (19.7%) are small sided.
- 65.3% or 141 of the 216 Youth and Mini-soccer teams play in a club that has achieved a Charter Standard Award as compared to a national average of 70.4%.
- The number of teams has decreased by 72 teams overall in Basildon from season 09/10 to season 10/11.

This comprises:

- a decrease of 20 adult teams.
- a decrease of 2 youth teams (all formats).
- a decrease of 12 Mini-Soccer teams.
- a decrease of 38 small sided teams.

Conversion Rates

The following table and graphs show football conversion rates in the authority compared to Regional and National rates. These are calculated by comparing the number of persons playing football to the relevant population age group.

We estimate the number of individuals playing football by multiplying the number of teams by the average number of players involved in the different forms of football. We assume the following:

- 18 players are involved in an 11-a-side squad
- 10 players in a Mini-Soccer team squad
- 12 players in a 9 v 9 small-sided team squad
- 9 players in a 7 v 7 small-sided team squad
- 8 players in 6 v 6 and 5 v 5 small-sided team squads
- 6 players in a 4 v 4 small-sided team squad

These numbers are then expressed as a proportion of the relevant population. This creates a percentage of the population at each age group involved in playing football, called a 'conversion rate'. We can then compare these conversion rates to Regional and National averages.

Ages 5 to 44, male and female, of the local area population have been used to calculate the conversion rates on this page.

	Ad 11-a-		Yoı All Fo		Mini- Soccer	Adult Small Sided	All Forms	
	Male	Female	Male	Female	Mixed	Male	Total	
Basildon								
No of Teams 10/11	112	6	132	7	77	82	416	
No of Teams 09/10	131	7	133	8	89	116	488	
Variance	-14.5%	-14.3%	-0.8%	-12.5%	-13.5%	-29.3%	-14.8%	
Players 10/11	2,016	108	2,358	126	770	656	6034	
Players 09/10	1,965	105	1,995	120	890	928	6003	
Conversion Rate 10/11	5.9%	0.3%	26.5%	1.5%	9.2%	1.9%	6.4%	
Conversion Rate 09/10	6.0%	0.3%	28.9%	1.8%	10.0%	2.8%	6.7%	
Variance	-0.1%	0.0%	-2.3%	-0.4%	-0.8%	-0.9%	-0.3%	
East of England								
Conversion Rates 10/11	6.9%	0.3%	25.8%	2.6%	10.6%	2.1%	7.1%	
Conversion Rates 09/10	6.3%	0.3%	29.0%	2.0%	9.8%	2.0%	6.7%	
Variance	0.6%	0.0%	-3.2%	0.6%	0.8%	0.1%	0.4%	
England								
Conversion Rate 10/11	5.4%	0.3%	21.4%	2.3%	9.1%	1.8%	5.9%	
Conversion Rate 09/10	4.8%	0.2%	23.3%	2.0%	8.0%	1.9%	5.4%	
					_			

Table 1: Teams, players and conversion rates for Basildon, East of England and England

Notes: All conversion rate figures in this table are subject to rounding, so whilst the seasonal figures in the table may not imply a change, the variance may indicate a drop or increase as the 4th January data cut figures may differ.

-1.9%

0.3%

1.1%

-0.1%

0.5%

0.6%

0.0%

Variance

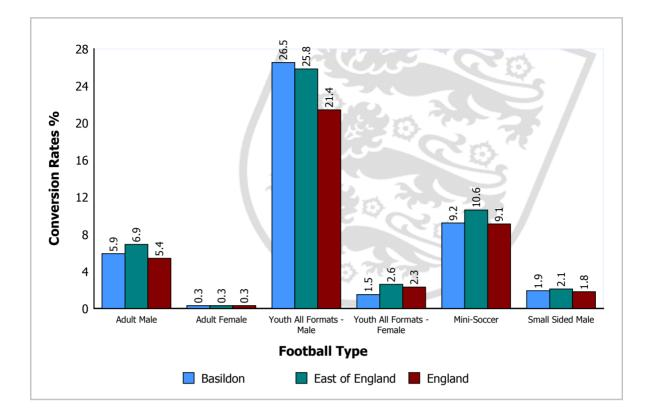
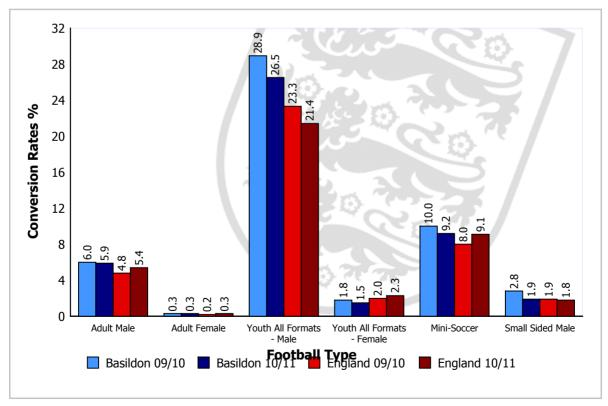


Figure 1: Conversion rates by type of football for Basildon 10/11 as set against regional and national averages.

Figure 2: Conversion rate trends for different football types for Basildon 09/10 and 10/11 as set against national averages.



Please Note: Season 09/10 figures for Youth - All Formats reflect Youth 11 v 11 only.

Local Authority Comparison of Conversion Rates

A comparison of conversion rates of Local Authorities can be made between those similar in nature by utilising the National Statistics 2009 Area Classification of Local Authorities (provided by the Office for National Statistics). The classification groups Local Authorities based on population characteristics.

Table 2 below shows the conversion rates for Basildon compared to those most similar to it, that is, members of the same subgroup:

Bedford. Bexley, Broxbourne. Crawley, Dartford. Forest Heath. Gloucester. Gosport. Gravesham, Harlow. Havering. Ipswich. Medway. Milton Keynes, Northampton. Peterborouah. Rushmoor. Stevenage. Swindon. Thurrock. Wellingborough, Worcester

Footbal	І Туре	Conversion Target ¹	Basildon Conversion Rate	Variance	Growth Potential ²	
Adult	Male	6.7	5.9	-0.8	16	
11-a-side	Female	0.3	0.3	0.0	2	
Youth ²	Male	25.0	26.5	1.5	0	
(all formats)	Female	2.5	1.5	-1.0	13	
Mini-Soccer	Mixed	11.1	9.2	-1.9	17	
Adult Small Sided	Male	3.3	1.9	-1.4	61	

Table 2: Comparison of Local Authorities in the same subgroup as Basildon.

1 The target is the value of the upper quartile (75th Percentile) of conversion rates of all local authorities in the same subgroup. The conversion target is calculated for each type of football.

2 Growth Potential represents the number of teams for each football type that the local authority would need to develop to reach the conversion target value. For Youth (all formats) the growth potential has been calculated on an average number of players across all formats.

Local Authorities are encouraged to discuss growth potential targets with their County Development Manager to determine a realistic programme of intervention, supported by The FA, capable of increasing participation over an agreed period.

Where the Local Authority has participation rates already above the targets consideration should be given as to how these rates can be sustained long term.

CLUBS

Basildon Clubs

- In Basildon the club to team ratio is 1:2.7 (i.e. each club runs on average 2.7 teams). This compares to a national ratio of 1:2.9 and a regional ratio of 1:3.0.
- 30 of the youth clubs in Basildon run youth 11-a-side teams only and do not have a mini-soccer team.
- There are no clubs fielding both youth and adult teams.
- 75.8% of clubs in Basildon have adult teams, compared to national and regional averages of 72.5% and 73.6% respectively.
- 81.9% of adult-only clubs in Basildon have only one team compared to the national average of 76.0%.

Appendix 1 shows Basildon based clubs with numbers of associated teams for each form of football during season 10/11. Finally, it shows the status of clubs that have been awarded The FA Charter Standard award and the level of that award.

Charter Standard

Of the 124 clubs in Basildon, 20 have achieved Charter Standard. The level of status obtained by these clubs is outlined in Table 3.

Table 3: Clubs with Charter Standard in Basildon

	Basi	ldon	England				
Status	Number	Percentage	Number	Percentage			
Community Club	3	2.4%	515	1.7%			
Development Club	1	0.8%	521	1.8%			
Charter Standard	16	12.9%	4379	14.7%			
Total	20	16.1%	5415	18.2%			

In terms of teams, 65.3% of youth and mini-soccer teams play within a club of Charter Standard status. This compares to a national average of 70.4% with a National Game Strategy target of 75% of youth and mini-soccer teams playing within a Charter Standard Club by 2012.

TEAMS

Basildon Teams

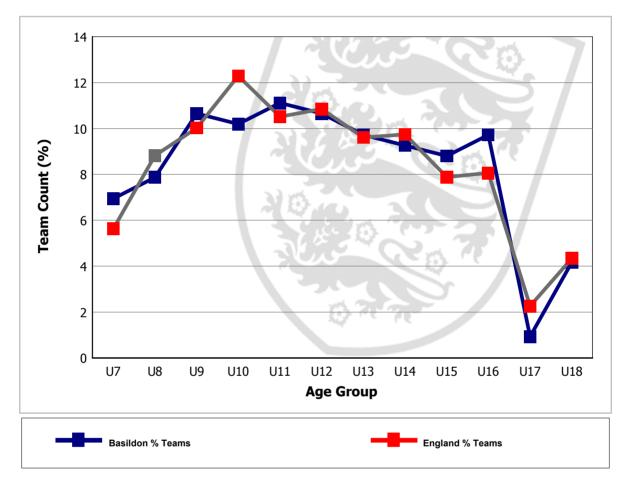
- There are a total of 334 teams playing competitive football in Basildon excluding small-sided teams.
- According to the CAS data, there are 13 female teams playing in Basildon. This is 3.9% of the total number of teams.
- The peak youth age is U11, with 24 teams playing at this level.

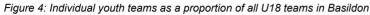
Table 4 shows the number of Basildon based teams for each form of football.

Age Group	Total No. of Teams	No. of Mixed Teams	No. of Male Teams	No. of Female Teams
U7	15	15	0	0
U8	17	17	0	0
U9	23	23	0	0
U10	22	22	0	0
U11	24	0	23	1
U12	23	0	21	2
U13	21	0	19	2
U14	20	0	19	1
U15	19	0	19	0
U16	21	0	21	0
U17	2	0	2	0
U18	9	0	8	1
Open Aged	110	0	104	6
Veterans	8	0	8	0
Totals	334	77	244	13

Table 4: Number of teams at each age group

The following figure plots the change in the percentage of youth teams across age groups in Basildon and highlights a peak number of teams in the U11 age group. Where there is no line on the graph for 'Teams within LA %', there are no youth teams playing in the Local Authority. The national percentages for each age group are also included for comparison.





LEAGUES

Leagues with Basildon Teams

There are 34 leagues containing teams from Basildon (see table 5).

- In total 23 of these leagues are adult leagues.
- There are 14 teams in Basildon that have not been assigned to a league.
 Where teams have not been assigned to a league, this data could potentially be highlighting teams playing in 'friendlies' only or it could be highlighting data missing from CAS.

Table 5 summarises the main coverage of football in Basildon, in respect of the age ranges of teams, numbers of teams and leagues in which they participate.

League	Age No. of No. of Basildon Group Teams Teams in League in League In League In League			% of Teams in League Playing in Basildon	Charter Standard and Respect
Basildon & District Sunday League	Open Aged	37	32	86.5	
Bill Spurgeon Invitation Charity Cup	Open Aged	15	1	6.7	
Brentwood Sunday League	Open Aged	47	2	4.3	
Burnham And District Charity Competition	Open Aged	12	2	16.7	
Chelmer & Crouch Youth League	U12	14	3	21.4	CSL, Respect
Chelmsford & District Sunday Social League	Open Aged	23	2	8.7	Respect
Chelmsford Invitation League	Open Aged	38	2	5.3	
Chelmsford Youth League	U7	20	4	20.0	Respect
Chelmsford Youth League	U8	32	6	18.8	Respect
Chelmsford Youth League	U9	37	7	18.9	Respect
Chelmsford Youth League	U10	45	5	11.1	Respect
Chelmsford Youth League	U11	36	6	16.7	Respect
Chelmsford Youth League	U12	49	4	8.2	Respect
Chelmsford Youth League	U13	48	8	16.7	Respect
Chelmsford Youth League	U14	48	6	12.5	Respect
Chelmsford Youth League	U15	44	5	11.4	Respect
Chelmsford Youth League	U16	38	8	21.1	Respect
Chelmsford Youth League	U17	25	2	8.0	Respect
Chelmsford Youth League	U18	19	1	5.3	Respect
Eastern Floodlight League	Open Aged	5	1	20.0	

Table 5: League structures in Basildon

League	Age Group	No. of Teams in League	No. of Basildon Teams in League	% of Teams in League Playing in Basildon	Charter Standard and Respect
Eastern Junior Alliance	U14	20	2	10.0	
Eastern Junior Alliance	U15	36	2	5.6	
Eastern Junior Alliance	U16	46	2	4.3	
Eastern Junior Alliance	U18	46	2	4.3	
Eastern Region Women's Football League	Open Aged	30	3	10.0	
Echo Junior Football League	U7	32	1	3.1	Respect
Echo Junior Football League	U9	57	1	1.8	Respect
Essex Business Houses League	Open Aged	23	1	4.3	
Essex County Girls Football League	U18	17	1	5.9	Respect
Essex County Womens League	Open Aged	23	2	8.7	Respect
Essex Senior League	Open Aged	10	1	10.0	Respect
Essex Soccability League	U12	1	1	100.0	
Essex Soccability League	U16	5	1	20.0	
Essex Soccability League	Open Aged	10	1	10.0	
Essex Thames Side Challenge Trophy	Open Aged	14	2	14.3	
Ford Sunday Football League	Open Aged	14	4	28.6	Respect
Friendlies	U9	18	1	5.6	
Greene King Essex Veterans League	Open Aged	32	5	15.6	
Greene King Essex Veterans League	Veterans	42	4	9.5	
Nacyp National Club Championship	U16	1	1	100.0	
Sceptre Sunday League	Open Aged	101	19	18.8	Respect
South East Essex Primary Mini Soccer League	U7	38	7	18.4	
South East Essex Primary Mini Soccer League	U8	45	8	17.8	
South East Essex Primary Mini Soccer League	U9	51	10	19.6	
South East Essex Primary Mini Soccer League	U10	62	10	16.1	
Southend & District Junior Sunday Football League	U11	54	15	27.8	Respect
Southend & District Junior Sunday Football League	U12	56	12	21.4	Respect
Southend & District Junior Sunday Football League	U13	59	11	18.6	Respect
Southend & District Junior Sunday Football League	U14	53	11	20.8	Respect
Southend & District Junior Sunday Football League	U15	41	12	29.3	Respect
Southend & District Junior Sunday Football League	U16	39	7	17.9	Respect

League	Age No. of No. of Basildon Group Teams Teams in League in League		No. of Basildon Teams in League	% of Teams in League Playing in Basildon	Charter Standard and Respect
Southend & District Junior Sunday Football League	U18	32	5	15.6	Respect
Southend Borough Combination Veterans	Veterans	7	2	28.6	
Southend Borough Combination Veterans League Charity	Open Aged	16	5	31.3	
Southend Borough Combination Veterans League Charity	Veterans	20	2	10.0	
Southend Charity Football Competition	Open Aged	50	6	12.0	
Southend Sunday Charity Competition	Open Aged	42	1	2.4	
Southend Sunday Football League	Open Aged	24	3	12.5	
The Broch Group Mid Essex League	Open Aged	60	4	6.7	Respect
The Prokit UK Essex Olympian Football League	Open Aged	63	5	7.9	Respect
Thundermite Girls Football League	U10	2	1	50.0	Respect
Thundermite Girls Football League	U11	2	1	50.0	Respect
Thundermite Girls Football League	U12	4	1	25.0	Respect
Thundermite Girls Football League	U13	3	2	66.7	Respect
Thundermite Youth League	U7	11	2	18.2	Respect
Thundermite Youth League	U8	18	3	16.7	Respect
Thundermite Youth League	U9	24	4	16.7	Respect
Thundermite Youth League	U10	24	5	20.8	Respect
Thundermite Youth League	U11	10	1	10.0	Respect
Count of Leagues: 34					

Please Note:

1). Count of teams may differ from the front page, since some teams may not have a league allocated.

2). CSL - indicates Charter Standard League.3). If a league appears more than once for an agegroup, it may be that teams have been applied to different/duplicated league entities.

SUMMARY

This report has identified the status of football in Basildon for 10/11 season. The report is part of an ongoing process that will allow the data to be updated and used in the development of football locally.

In closing The Football Association would like to thank you for any feedback that you may have on this report. Please convey any errors or omissions to either your local County FA or <u>Data@TheFA.com</u>.

APPENDIX 1

Table 6 - Summary of football clubs in Basildon

DE - Club existed in previous season, but not in the current season.

SS - Refers to Clubs with only Small Sided teams

			1	0/11 Te	ams		
Club Name	Status	Adult	Youth All Formats	Mini	Foreign * Team Count	Total This LA	Charter Standard 10/11
AFC Pitsea	DE	0	0	0	0	0	
AFC Rettendon (S)	DE	0	0	0	0	0	
Armada Sports (S)	DE	0	0	0	0	0	
Atletico Trotters (S)	DE	0	0	0	0	0	
Ball Chasers		1	0	0	0	1	
Barson (S)		1	0	0	0	1	
Barstable (S)		1	0	0	0	1	
Basbus		1	0	0	0	1	
Basildon Athletic		3	0	0	0	3	
Basildon Boys Club Y		0	7	3	0	10	Charter
Basildon Boys Senior (S)	DE	0	0	0	0	0	
Basildon Soccability Academy (S)		1	0	0	0	1	Charter
Basildon Soccability Academy Y		0	2	0	0	2	
Basildon Town		2	0	0	0	2	
Basildon Town Y		0	5	0	0	5	Charter
Basildon United		1	0	0	0	1	
Basildon United Y		0	2	0	0	2	
Basildon Wanderers Youth		0	4	0	0	4	
Beech United Y		0	4	6	0	10	Charter
Bellhouse Airtech (S)	DE	0	0	0	0	0	
Berry (S)		1	0	0	0	1	
Berry Boys Y		0	4	0	0	4	Charter
Berry Rangers (S)		1	0	0	0	1	
Billericay Rangers Y		0	1	0	0	1	
Billericay Town		2	0	0	0	2	
Billericay Town Colts Y		0	8	6	0	14	Comm.
Billericay Town Ladies		2	0	0	0	2	Charter

			1	10/11 Te	ams		
Club Name	Status	Adult	Youth All Formats	Mini	Foreign * Team Count	Total This LA	Charter Standard 10/11
Billericay Town Y		0	2	0	1	2	
Bluehouse (S)		1	0	0	0	1	
Bowers & Pitsea		2	0	0	0	2	
Bowers & Pitsea Y		0	4	0	0	4	
Bowers Sports (S)		1	0	0	0	1	
Broadmayne (S)		1	0	0	0	1	
C & K Basildon Girls		0	1	0	0	1	Charter
C & K Basildon Ladies		2	0	0	0	2	Charter
Callback (S)		1	0	0	0	1	
Canvey Town		1	0	0	0	1	
Castledon Colts (S)		1	0	0	0	1	
Castlemayne Athletic (S)	DE	0	0	0	0	0	
Chalvedon Boys Y		0	5	5	0	10	Charter
Chapel United Veterans (S)		1	0	0	0	1	
Cisk Sports (S)		2	0	0	0	2	
Club Sirrus		1	0	0	0	1	
Domino (S)		1	0	0	0	1	
Dons (S)		1	0	0	0	1	
Dunton Athletic (S)		1	0	0	0	1	
Dunton Dynamos Y	DE	0	0	0	0	0	
Durham (S)		1	0	0	0	1	
Essex Boys and Girls Clubs		0	1	0	0	1	
Essex Royals G	DE	0	0	0	0	0	Comm.
Eversley Boys Y		0	1	1	0	2	
Eversley Park (S)	DE	0	0	0	0	0	
Eversley Sports (S)		1	0	0	0	1	
FC Gulls (S)		1	0	0	0	1	
FC Lions Y	DE	0	0	0	0	0	
FC Mexico (S)		1	0	0	0	1	
FC Redwing Y		0	6	7	0	13	
FC Sparta (S)		1	0	0	0	1	

			1	.0/11 Te	ams			
Club Name	Status	Adult	Youth All Formats	Mini	Foreign * Team Count	Total This LA	Charter Standard 10/11	
FC Warriors (S)	DE	0	0	0	0	0		
Focus (S)		1	0	0	0	1		
Ford (Basildon)		3	0	0	0	3		
Ford Emblem (S)		1	0	0	0	1		
Ford Plant Engineering (S)		1	0	0	0	1		
Fords Ads		1	0	0	0	1		
Forest Glade		2	0	0	0	2	Comm.	
Forest Glade Y		0	16	10	0	26	Comm.	
Fusion (S)		2	0	0	0	2		
Great Berry Ladies	DE	0	0	0	0	0		
Great Berry Rangers		1	0	0	0	1		
Hannakins Farm		4	0	0	0	4		
Hannakins Farm Y		0	9	7	0	16		
Hannakins Ladies		1	0	0	0	1	Charter	
Ingatestone Rovers (S)	DE	0	0	0	0	0	Charter	
Inn On The Green (S)		1	0	0	0	1		
Intersports (S)	DE	0	0	0	0	0		
Intersports Girls		0	1	0	0	1	Charter	
Intersports Y		0	11	6	0	17	Charter	
Jolly Fryer (S)		1	0	0	0	1		
Kelsen United (S)	DE	0	0	0	0	0		
Kingfisher Athletic (S)	DE	0	0	0	0	0		
Kingswood (S)		1	0	0	0	1		
Laindon Athletic Veterans (S)		1	0	0	0	1		
Laindon Community Centre Rangers (S)		1	0	0	0	1		
Laindon Orient		1	0	0	0	1		
Laindon United (S)		1	0	0	0	1		
Landsdowne Rangers (S)		1	0	0	0	1		
Langdon Pumas Y		0	3	8	0	11		
Langdon Wanderers (S)		1	0	0	0	1		
Lee Chapel North (S)		1	0	0	0	1		

			1	L0/11 Te	ams		
Club Name	Status	Adult	Youth All Formats	Mini	Foreign * Team Count	Total This LA	Charter Standard 10/11
Lee Chapel Y		0	7	4	0	11	
Leigh Celtic Girls		0	4	1	0	5	Charter
Leigh Celtic Ladies		1	0	0	0	1	Charter
Ludlows		1	0	0	0	1	
Mapleford Athletic (S)	DE	0	0	0	0	0	
Mayne United (S)		1	0	0	0	1	
Mezzani (S)	DE	0	0	0	0	0	
Nevendon Green (S)	DE	0	0	0	0	0	
New Holland		1	0	0	0	1	
Nicholas Colts (S)		1	0	0	0	1	
Nicholas Wybacks (S)		2	0	0	0	2	
Noakbridge Y	DE	0	0	0	0	0	
Old Bromfordians		1	0	0	0	1	
Orion (S)	DE	0	0	0	0	0	
Pathetico Madrid		1	0	0	0	1	
Pavilion United Vets		1	0	0	0	1	
Pendle (S)		1	0	0	0	1	
Perry Street Youth		0	8	4	0	12	Devel.
Primo (S)		1	0	0	0	1	
Promax (S)		3	0	0	0	3	
PSV Billericay (S)		1	0	0	0	1	
Quilters (S)		1	0	0	0	1	
Ramsden	DE	0	0	0	0	0	
Recreativo Langdon Hills (S)		1	0	0	0	1	
Rectory Rovers Y	DE	0	0	0	0	0	
Redwood (S)		1	0	0	0	1	
Reecon Rovers (S)		1	0	0	0	1	
Regal Sports (S)		1	0	0	0	1	
Rhodesia United		1	0	0	0	1	
Rosebay Vets		1	0	0	0	1	
Runwell & Bromfords Reunion (S)		1	0	0	1	1	

		10/11 Teams					
Club Name	Status	Adult	Youth All Formats	Mini	Foreign * Team Count	Total This LA	Charter Standard 10/11
Runwell & Rayleigh Raiders Girls	DE	0	0	0	0	0	Charter
Runwell & Rayleigh Raiders Ladies	DE	0	0	0	0	0	Charter
Runwell Hospital	DE	0	0	0	0	0	Charter
Runwell Hospital Y	DE	0	0	0	0	0	Charter
Scotia Billericay	DE	0	0	0	0	0	Comm.
Shepley United (S)		1	0	0	0	1	
Shotgate Harriers (S)	DE	0	0	0	0	0	
Signet United		3	0	0	0	3	Charter
Slavia (S)	DE	0	0	0	0	0	
Southfields (S)		1	0	0	0	1	
Sparco		1	0	0	0	1	
Sparco European		1	0	0	0	1	
Sparkbridge		1	0	0	0	1	
Sparta Basildon		2	0	0	0	2	
Sporting Shotgate Y	DE	0	0	0	0	0	
Stadium United Y		0	2	0	0	2	
Styles (S)		1	0	0	0	1	
Swan Mead		1	0	0	0	1	
Syrus (S)		1	0	0	0	1	
Tag United (S)		1	0	0	0	1	
Torrun United (S)		1	0	0	1	1	
Trenham (S)		1	0	0	0	1	
Trinity United (S)		3	0	0	0	3	
Trinity United Y		0	1	0	0	1	
Valley Colts Y		0	3	0	0	3	
Vange United Y		0	4	0	0	4	Charter
Vichouse Sports		1	0	0	1	1	
Vision (S)		1	0	0	0	1	Charter
Vizforello (S)		1	0	0	0	1	
Voy Rangers (S)	DE	0	0	0	0	0	
West Billericay		1	0	0	0	1	

	Status	10/11 Teams					
Club Name		Adult	Youth All Formats	Mini	Foreign * Team Count	Total This LA	Charter Standard 10/11
West Laindon (S)		1	0	0	0	1	
Wickbeech (S)		1	0	0	0	1	
Wickford Rangers	DE	0	0	0	0	0	
Wickford Town		2	0	0	0	2	Comm.
Wickford Town Girls		0	1	0	0	1	Comm.
Wickford Town Youth		0	12	9	0	21	Comm.
Wickford United (S)		1	0	0	0	1	Charter
William de Ferrers (S)	DE	0	0	0	0	0	
Totals		118	139	77	4	334	

* Foreign Team Count - these are the teams affiliated to Basildon clubs, but playing in neighbouring Local Authorities. These teams are **not** added to the team total for this authority.

APPENDIX 2

This section provides a brief overview of Basildon's population structure and characteristics.

Demographic Profile

According to the mid-2009 population estimate data from the Office for National Statistics, Basildon has a population of 174,086. 89,468 of Basildon's population, 51.4%, are female compared to a national average of 50.8%.

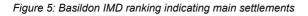
For statistical purposes we define the number of people in a district who could potentially play football as the "relevant population". For Adult teams, the relevant population is males and females aged between 16 and 44 years, for Youth teams (all formats), the relevant population is males and females aged between 10 and 18 years, and for Mini Soccer, the relevant population is males and females aged 6 to 9 years. Table 6 outlines the numbers and percentages of the population in Basildon for the population age groups relevant to football.

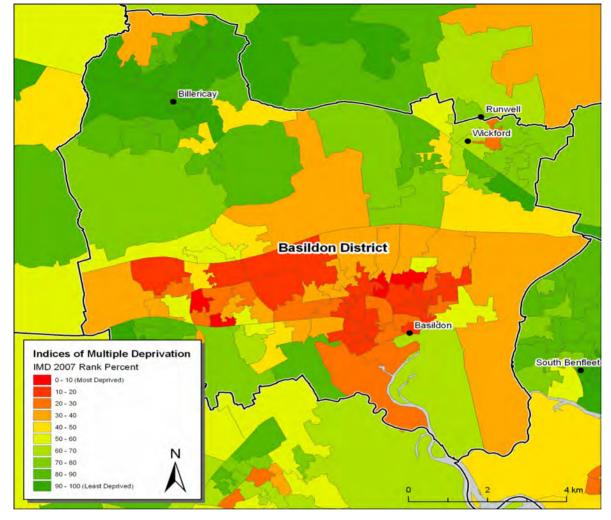
	Basildon Relevant Population		% of Basildo Popul		England Relevant Population		
Population Group	Male	Female	Male	Female	Male	Female	
Adult - Aged 16 to 44 Years	34,122	34,477	36.2%	36.6%	36.6%	36.0%	
Youth - Aged 10 to 18 Years	8,894	8,486	9.4%	9.0%	9.8%	9.3%	
Mini Soccer - Aged 6 to 9 Years	8,362		8.9	9%	8.5%		

In Basildon 6.7% of the population come from Ethnic Minority (EM) groups, which is lower than that of England as a whole at 8.8%. The largest EM group in the authority is Indian at 1.3%, followed by African at 1.1%; the corresponding national averages are 1.9% and 1.0% respectively. (Source: 2001 Census)

Index of Multiple Deprivation (IMD)

The Index of Multiple Deprivation (2007) provides a nationally accepted means by which to identify the levels of deprivation in England.





Active People Survey Data

The Active People Survey (APS), commissioned by Sport England, is the largest sports survey undertaken in Europe. The survey provides detail on the level of participation in sport and physical activity by adults (16+) for each Local Authority in England. This data is based on a minimum sample size of 500 interviews in each area.

The data from APS 4 (October 2009 - October 2010) provides:

- 1) Percentage of the adult population participating in football for at least 30 minutes at least once a month.
- 2) Percentage of the adult population participating in football for at least 30 minutes at least once a week.

The results for Basildon are shown below (where blank this indicates that data is unavailable due to small sample size):

	APS 4 - Football		
	1 x month	1 x week	
Basildon	8.9%	5.3%	
National Average	7.33%	4.96%	

This football specific data can be compared against general participation across all sports in the Local Authority area by accessing the following link to Local Sport Profile data http://www.sportengland.org/research/local_sport_profiles.aspx

Please refer to the Football Participation Reports User Guide 2010/11 for more detail on the interpretation of this data. The auide can be found at: https://www.fadml.com/C13/Football Development/default.aspx and will be available from 1st March 2011.

National Statistics 2001 Area Classification for Local Authorities

Additional information can be found on the Area Classification clusters that were used to group Local Authorities using the website below:

http://www.statistics.gov.uk/about/methodology_by_theme/area_classification/la/d efault.asp